

PARTNER | SOLVE | DELIVER

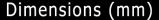
Multimeters - Reed Relays

High End Multimeters Use Reed Relays To Measure High and Extremely Low Voltages



Introduction

With the ever increasing requirements for electronics and electronic systems, the need exists to be able to make voltage and current measurements covering several orders of magnitude. From nano-volts to kilovolts and from fempto-amps to amps. To do this with one instrument is almost impossible; however, multimeter designers have been able to expand the order of magnitude of these measurements in recent years. To be able to do this, the reed relay has become an essential component. Standex-Meder's specialized reed relays have helped designers meet this challenge.



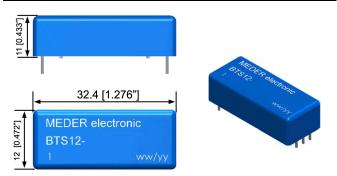


Figure 1. BT physical layout

High End Multimeters Use Reed Relays

The need to make voltage and current measurements over several decades (several orders of magnitude) and to do so very accurately has become an increasing need. Electronic instruments and electronic systems will always require the need to measure voltages and currents very accurately as these instruments become increasingly complex.

Features

- Several hundred million operations
- Ability to withstand up to 4000 volts across

the contacts

- Ability to Switch up to 1000 Volts
- Ability to hold off 4000 volts between switch to coil
- · Contacts dynamically tested
- Ability to measure <1 μV
- insulation resistance > 10¹² Ohms

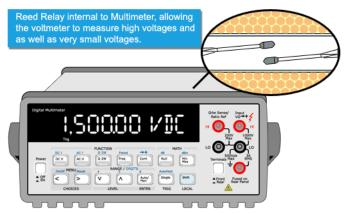


Figure 2. Reed Relay switch contacts are open.

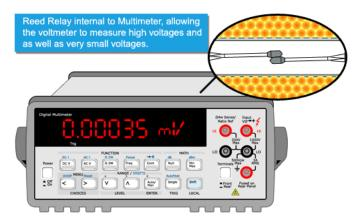


Figure 3. The Reed Relay is turned on, closing the switch contacts to measure a low voltage.

Applications

Ideal for high end multimeters.

When measuring very low voltages, not only the electronic components need to be carefully selected, but the materials used, because any heating that may occur in the instrument or system can produce offset voltages.



ı	Multimeters - Reed Relays
ı	High End Multimeters Use Reed Relays To Measure High and Extreme-
	ly Low Voltages

Specifications (@ 20°C) BT Series							
	Min	Тур	Max	Units			
Coil characteristics							
Coil resistance	360	400	440	Ω			
Coil voltage		5.0		V			
Pull-In			5.0	V			
Drop-Out	0.65			V			
Switch characteristics							
Contact rating			100	Watts			
Switching voltage			1000	V			
Switching current			1.0	Amps			
Carry current			3.0	Amps			
Carry current max. for 5ms			5.0	Amps			
Static contact resistance			150	mΩ			
Dynamic contact resistance			200	mΩ			
Dielectric from voltage across the contacts	4000			V			
Thermal offset voltage			1.0	μV			
Operate time			1	msec			
Release time			100	µsec			
Operate temp	-20		70	°C			
Storage temp	-40		85	°C			
*Coil parameters will vary by 0.2% /oC							

These offset or thermal voltages will influence any low voltage reading and potentially influence low current readings as well. These multimeters range from 6 and a half digits to the ultra accurate 8 and a half digits. Generally, a reed relay is placed on the front end of these multimeters allowing the broad spectrum of voltages, currents and resistances to be measured accurately. Standex-Meder's low thermal line of reed relays are specially made for this application.

The reed relay is ideally suited over any other technology, because it does not influence low voltage microvolt readings; it does not influence pico-amp current readings; and high voltage

readings can be taken because the reed relay's standoff voltage of up to 5000 volts. The reed relay is specially designed to eliminate thermal voltages with any small signals going through the reed relay without being altered or influenced.

Standex-Meder's reed relays use hermetically sealed evacuated reed switches that are further packaged in strong high strength plastic, and can therefore be subject to various environments without any loss of reliability.

Through Hole Reed Relay Series								
	Dimer	nsions						
		mm	inches	Illustration				
Series								
BT Special Series	W	12.0	0.472	2 10 10 mg				
	Н	11.0	0.433	11/1/2				
	L	32.4	1.276					

The reed relay is an excellent choice because it can operate reliably over a wide temperature range, and represents an economical way to carry out billions of switching operations.

Find out more about our ability to propel your business with our products by visiting www.standexmeder.com or by giving us a hello@standexelectronics.com today! One of our brilliant engineers or solution selling sales leaders will listen to you immediately.

